

### STDS TYPE 2512 OVERALL SYSTEM PLAN/END VIEW




## STDS TYPE 2512 DOSING CHAMBER/INTAKE PIPING SIDE VIEW



## STDS TYPE 2512 DOSING CHAMBER PLAN



# STDS TYPE 2512 DOSING CHAMBER CONTROL PANEL



## STDS TYPE 2512 FULL SCALE DISTRIBUTION TEST RESULTS

